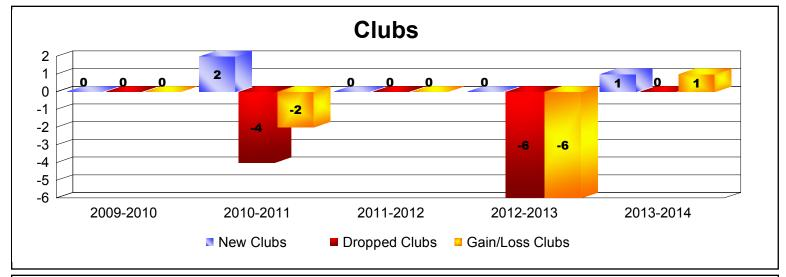
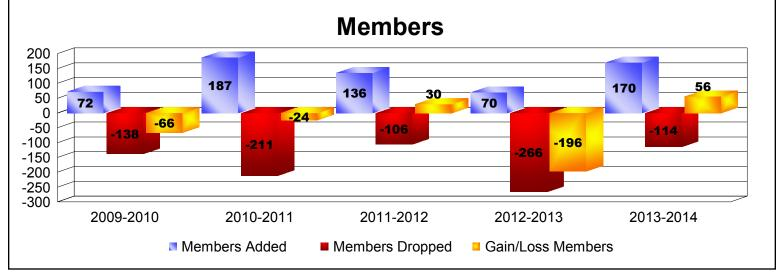
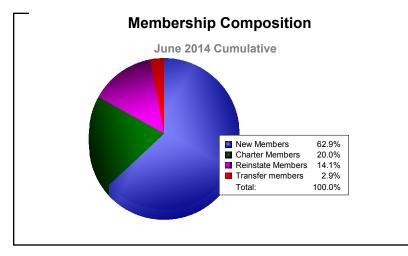
District 51 C

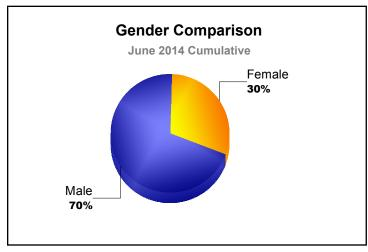
As of June 2014 Cumulative

Year	New Clubs	Dropped Clubs	Gain/ Loss Clubs	New Members	Charter Members	Reinstate Members	Transfer Members	Total Member Added	Total Members Dropped	Gain/ Loss Members
2009-2010	0	0	0	63	4	4	1	72	-138	-66
2010-2011	2	-4	-2	70	92	21	4	187	-211	-24
2011-2012	0	0	0	107	0	24	5	136	-106	30
2012-2013	0	-6	-6	67	1	0	2	70	-266	-196
2013-2014	1	0	1	107	34	24	5	170	-114	56
Average	1	-2	-1	83	26	15	3	127	-167	-40









MBR0065 Page 1 of 1 9/2/2014 12:32:30PM